


Two Solid Door Underbench Fridge, 1500 mm wide

Range: Underbench SKOPE ID: RB2R/T1182

Dimensions: 1500 mm (W) \times 700 mm (D) \times 855 mm (H)

Capacity: 333 L





A solid door underbench fridge designed to store food at safe temperatures in busy kitchens at venues such as restaurants, clubs, pubs, and cafés. It is engineered to safely store food, and is GEMScertified at climate class 5 to operate in ambient environments of up to 40°C. With certified M1 performance, temperatures are adjustable from 1°C to 4°C, or adjustable via the SKOPE-connect smart phone app from -2°C to 15°C. The entire cabinet is made from 304 AISI stainless steel through the interior and exterior, over an insulating cyclopentane foamed core. With a 1500 mm wide body, it has extra capacity, accessible via large doors. The 855 mm height and 700 mm depth make it suitable for underbench applications, while the integrated stainless steel worktop means it can be used as a food preparation counter. The two self-closing solid swing doors are fitted with built-in key locks. Inside the fridge, there is a door-activated LED light and $2 \times$ plastic-coated wire shelves per door (1 adjustable, 1 floor-mounted). The side-mounted fully removable refrigeration cartridge uses R290 natural refrigerant for low energy consumption, low heat discharge and low noise output. It is fully front-breathing and can be easily removed in line with best practice for safe servicing of flammable refrigerants. The fridge includes a controller that connects to the free SKOPE-connect app to enable the user to set temperatures and alerts, monitor temperatures and energy, and more. The fridge is certified to all Australian and New Zealand refrigeration and electrical safety standards.












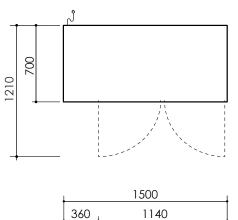


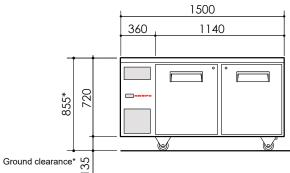


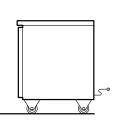












Cabinet

Туре	ReFlex		
Finish	304 AISI stainless steel		
	Туре	PU foam	
Insulation	Thickness (mm)	60	
	Blowing Agent	Cyclo-iso pentane (C5H10/C5H12)	
	Туре	Solid swing door	
Doors	Opening Size	Height (mm) 560	
		Width (mm) 470	
	Four plastic-coated wire shelves		
Shelving	$2\times$ adjustable height top shelf (500W \times 510D), $2\times$ floor-mounted		
	bottom shelf (500W \times 510D)		
Lighting	Interior*	1 × 400 mm 4 W LED light	

Dimensions[†]

	External	Internal	Packed
Width (mm)	1500	1030	1560
Depth (mm)	700	530	760
Height (mm)	855 (castors)	610	900
Weight (kg)	115		127
Capacity (L)	333		
Footprint (m ²)	1.05		

Ventilation (mm)

Top Not required Sides Not required Rear Not required
--

Performance

Product Temperature Range (°C)	1 to 4 (adjustable* from -2 to 15)	
Maximum Ambient Temperature (°C)	ximum Ambient Temperature (°C) 40	
Sound Lovel (dP(A))	Standard	61.1
Sound Level (dB(A))	Hush Mode*	58.7

Greenhouse and Energy Minimum Standards (GEMS)

6
M1 (-1 to 5°C)
2.11 kWh/24 h
\$231 (@ \$0.30/kWh)

Electrical

Supply	220-240 volts a.c., 50 Hz, single phase supply
Cord	TBC m power cord with 3-pin, 10 amp plug
Current draw (A)	2

Refrigeration

Controller	ller SCS Connect (SKOPE-connect™ compatible)	
System Type	Removable cartridge	
Cartridge Weight (kg)	30	
Refrigerant/Charge	R290/80 g	
Nominal Capacity (W)	450	
Heat Rejection (W)	Average 95 Peak 105	
Defrost Type	Automatic, electric	
Drainage	No plumbing required	

^{*} Accessible via the free SKOPE-connect™ app.

Dimensional Tolerances

 \dagger Allow for dimensional tolerances when installing the cabinet(s).

Linear dimensions	Single cabinet	Multiple cabinets	
Linear difficultions		At each joint	At each end wall
Less than 1 metre	±5 mm	±5 mm	+15 mm
More than 1 metre	-5 mm to +10 mm	-5 mm to +10 mm	+15 mm



RF7.UBR.2XL.SD on the SKOPE website



